

Central American Journals Online

Nexo Revista Científica

Inicio / Equipo editorial

Equipo editorial

Editores fundadores:

Juan Sánchez Universidad Nacional de Ingeniería, Nicaragua Arturo Collado Universidad Nacional de Ingeniería, Nicaragua Rómulo Ballesteros Universidad Nacional de Ingeniería, Nicaragua Donato Capozzi GVC Bolonia, Italia

Editor en Jefe:

Jairo Martinez Páramo Universidad Nacional de Ingeniería, Nicaragua

Editor ejectivo:

Róger E. Sánchez Alonso (Responsable Científico) *Universidad Nacional de Ingeniera, Nicaragua*

Editor Asistente:

Néstor Saúl López Irías Universidad Nacional de Ingeniera, Nicaragua

Comité Científico (Junta Editorial Directorio):

Manuel Aguirre Universidad Nacional del Centro de la Provincia de Buenos Aires, Argentina Félix Álvarez Paliza Universidad Central "Martha Abreu" de Las Villas. Cuba Rubén Bancroff Instituto Superior Politécnico José Antonio Echevarría, Cuba. David Huguet Universidad Politécnica de Cataluña, España. Munir Khamashta Shahin *Universidad Politécnica de Cataluña, España.* Steve Codina *Universidad Politécnica de Cataluña, España.*

Editores Asociados (Comité de consultores):

Raúl Zelaya Escuela internacional de agricultura El Zamorano, Honduras. Zacarías Chamberlain Universidad de Passo Fundo, Brasil

Asistente de edición:

Susan Davies Asistente de Idioma Inglaterra

Establecido por INASP en 2012. Gestionado por CNU, UNAH y CBUES. Central American Journals Online (CAMJOL) es un servicio para proporcionar publicaciones en línea de revistas de Centroamérica. Para obtener más información sobre CAMJOL y cómo unirse al servicio, consulte la página Acerca de.

Idioma English Español (España)

Información

Para lectores/as

Para autores/as

Para bibliotecarios/as

Contáctenos

Universidad Nacional de Ingeniería, Managua, Nicaragua.

Sitios de Interés

Dirección de Investigación Sitio web UNI Plataforma Virtual CNU PERii-Nicaragua

Redes Sociales



roger.sanchez@di.uni.edu.ni

(+505) 22701507 ext 122


ISSN 1818-6742 (Versión Impresa) ISSN 1995-9516 (Versión Electrónica) Equipo editorial | Nexo Revista Científica

Nexo Revista Científica ISSN 1818-6742 eISSN 1995-9516 **Central American Journals Online**

Nexo Revista Científica

Inicio / Archivos / Vol. 33 Núm. 01 (2020)

Vol. 33 Núm. 01 (2020)



Publicado: 2020-07-21

Artículo

Evaluación de un intercambiador de calor de placas para el enfriamiento de ácido acético

A. Pérez Sánchez, E.J. Pérez Sánchez, E. Ranero Gonzalez 01-21



Estudio de la reacción dinámica de tubilina en microtubulos. Una simulación qm/am

Farnoush Naghsh, Majid Monajjemi, Karim Zare 22-35

PDF (English)

Efecto de aceites de Cocos nucifera y Jatropha gossypiifolia sobre la estabilidad de asfaltenos

T.D. Marín Velásquez, D.D.J. Arriojas Tocuyo 36-50

🖾 PDF

Análisis del marco legal de la generación distribuida en América Latina y Nicaragua, para la incorporación de aparatos de medición inteligente.

H.R. Guillén Navarrete, A. Alonzo García 51-68

内 PDF

Efecto del eugenol en la vida util de una salsa de chile jalapeño (Capsicum annum) y papaya (Carica papaya)

J.A. Marcía Fuentes, M.J. Torres Loza, I.M. Varela Murillo, L.A. Chavarría Carrión, H.L. Sanabria Ortega, H.A. Díaz Antúnez

69-76



Micro turbinas de gas con generadores de alta velocidad para sistemas de energia locales inteligentes

Pavel G. Kolpakhchyan, Alexander R. Shaikhiev, Elena A. Yatsenko, Boris M. Goltsman, Andrey S. Oshchepkov

77-83

PDF (English)

Composición y edad de fragmentos de monacita de sedimentos terrígenos jurásicos superiores en la base de formación de bazhenov (área multan, siberia occidental)

Yuriy V. Erokhin, Kirill S. Ivanov, Vera V. Khiller 84-93

PDF (English)

Investigación termodinámica de prometazina, loratadina, cetirizina y buclizina como medicamentos antihistamínicos; monte carlo y estudios semi-empíricos

Mina Zakeri, Majid Monajjemi, Ali Ebrahimi 94-108

PDF (English)

Estudio de la aromaticidad de los compuestos anticancerígenos heterocíclicos mediante el método computacional s-nics

Marzieh Shekarkhand, Karim Zare, Majid Monajjemi, Elham Tazikeh-Lemeski, Masoumeh Sayadian 109-120

PDF (English)

Distribuidor de medicamentos nano para ampicilina, ácido clavulánico, imipenem, penicilina g y ticarcilina

Maryam Derakhshandeh, Majid Monajjemi

121-136

PDF (English)

Reconfiguración asimétrica de un manipulador paralelo de 3-gdl

A. L. Balmaceda-Santamaría, A. E. Chávez-Toruño 137-147

PDF (English)

Desarrollo de un proceso de salud eco amigable para el tratamiento de cicatrices patológicas excesivas

M.S. Ñahui Chavez, J.A. Aguilar Franco 148-158



El efecto de la temperatura en la caracterización de clicker de cemento con una sustitución del 10% de la piedra de basalto en la masa de piedra caliza

Rajiman ., Muhammad Amin, Roniyus Marjunus, Agata Ani R., David Candra B., M. Al Muttaqqi, Yulfriwini ., Marlian R.A. Simanjuntak, Anwar .

159-166

PDF (English)

Problemas en educación superior en el estado de Veracruz al aplicar programación lineal

E. Gómez Barrientos, C. Martínez Galán, I. Hernández Palagot, J.R. Ravell Delgado, G. Ocaña Medina 167-176

🖾 PDF

Factores de éxito en las empresas de la región sureste de México

P. E. David Miros, F. García Landa, M.C. David Miros, F. Toto Machucho, J. A. Gómez Pucheta 177-189

🖾 PDF

Detección de la aplicación reempaquetada de android usando similaridad de imagenes

M.A. Rahim Khan, R.C. Tripathi, Ajit Kumar 190-199

🖾 PDF (English)

Proporcionando un modelo dinámico óptimo de luces de tráfico en condiciones súper saturadas con énfasis en ATM

Hooman Rahimi, Hasan Zoghi, Saeed Monajem 200-212

PDF (English)

Establecido por INASP en 2012. Gestionado por CNU, UNAH y CBUES. Central American Journals Online (CAMJOL) es un servicio para proporcionar publicaciones en línea de revistas de Centroamérica. Para obtener más información sobre CAMJOL y cómo unirse al servicio, consulte la página Acerca de.

Idioma

English

Español (España)

Información

Para lectores/as

Para autores/as

Para bibliotecarios/as

Contáctenos

Universidad Nacional de Ingeniería, Managua, Nicaragua.

roger.sanchez@di.uni.edu.ni

(+505) 22701507 ext 122

ISSN 1818-6742 (Versión Impresa) ISSN 1995-9516 (Versión Electrónica)

Sitios de Interés

Dirección de Investigación Sitio web UNI Plataforma Virtual CNU PERii-Nicaragua

Redes Sociales



Nexo Revista Científica

ISSN 1818-6742 eISSN 1995-9516





THE EFFECT OF TEMPERATURE ON CEMENT CLICKER CHARACTERIZATION WITH A 10% SUBSTITUTION OF BASALT STONE ON LIMESTONE MASS

EL EFECTO DE LA TEMPERATURA EN LA CARACTERIZACIÓN DE CLICKER DE CEMENTO CON UNA SUSTITUCIÓN DEL 10% DE LA PIEDRA DE BASALTO EN LA MASA DE PIEDRA CALIZA

Rajiman^{1,*}, Muhammad Amin², Roniyus Marjunus³, Agata Ani R.³, David Candra B.², M. Al Muttaqqi², Yulfriwini¹, Marlian R.A. Simanjuntak⁴, Anwar⁵

¹University of Bandar Lampung, Faculty of Civil Engineering, Jl. Zainal Abidin Pagar Alam
² Mineral Technology Research Center-LIPI, Jl. Ir, Sutami.KM.15 Lampung Selatan
³ University of Lampung, Faculty of Mathematics and Natural Science, Fakultas MIFA Jurusan Fisika, Jl. Sumantri Brojonegoro
⁴Universitas Pelita Harapan, Jl.Jendral Sudirman Jakarta Selatan
⁵University of Sang Bumi Ruwa Jurai Bandar Lampung, Jl. Imam Bonjol Bandar Lampung Email: rajimanmt@gmail.com

(recibido/received: 05-enero-2020; aceptado/accepted: 30-marzo-2020)

ABSTRACT

This research was conducted to determine the effect of temperature on the chemical content and crystal structure of the cement clinker with 10% substitution of basalt on the mass of limestone. The cement clinker is made from the composition of limestone, basalt stone, clay, silica stone and iron sand. Basalt stone used came from the East Lampung area. The basalt stone has fulfilled ASTM C618 standard with a total compound of $SiO_2 + Al_2O_3 + Fe_2O_3$ of 79.2%. The raw material was then mixed, milled, formed into pellets with a size of 0.8 - 1.4 cm and continued with combustion at calcination temperatures of 1000 °C, 1100 °C and 1200 with a holding time of 2 hours. Based on the results of the XRF test (X-Ray Fluorecence) of the three cement clinker samples with variations in temperature used, the sample is closer to the standard at a temperature of 1000 °C. For the XRD (X-Ray Diffraction) test results, the three samples have tetragonal, monoclinic, rhombohedral, and orthorhombic crystal structures. As for the MO test results, there was a strong binding between iron sand, limestone, clay, and silica sand characterized by a smooth surface while basalt stones that look like black holes were not completely bound.

Keywords: Basalt Stone; Limestone Mass; Cement; Temperature.

RESUMEN

Esta investigación se realizó para determinar el efecto de la temperatura sobre el contenido químico y la estructura cristalina del clínker de cemento con un 10% de sustitución de basalto sobre la masa de piedra caliza. El clínker de cemento está hecho de la composición de piedra caliza, piedra de basalto, arcilla, piedra de sílice y arena de hierro. La piedra de basalto utilizada vino del área de East Lampung. La piedra de basalto

ha cumplido el estándar ASTM C618 con un compuesto total de SiO₂ + Al₂O₃ + Fe₂O₃ del 79,2%. La materia prima se mezcló, se molió, se formó en gránulos con un tamaño de 0,8 a 1,4 cm y se continuó con la combustión a temperaturas de calcinación de 1000 °C, 1100 °C y 1200 con un tiempo de retención de 2 horas. Según los resultados de la prueba XRF (fluorescencia de rayos X) de las tres muestras de clínker de cemento con variaciones de temperatura utilizadas, la muestra está más cerca del estándar a una temperatura de 1000 °C. Para los resultados de la prueba de XRD (difracción de rayos X), las tres muestras tienen estructuras cristalinas tetragonales, monoclínicas, romboédricas y ortorrómbicas. En cuanto a los resultados de la prueba de MO, hubo una fuerte unión entre arena de hierro, piedra caliza, arcilla y arena de sílice caracterizada por una superficie lisa, mientras que las piedras de basalto que parecen agujeros negros no estaban completamente unidas.

Palabras Clave: Piedra de basalto; Masa de piedra caliza; Cemento; Temperatura.

1. INTRODUCTION

Cement is an important construction material, which is widely used in civil engineering throughout the world (Laibao et al., 2013; Marzuki, 2009). As infrastructure development in Indonesia increases, so does the demand for the cement industry. The need of cement causes the increase of cement consumption level in Indonesia increaseby year (Putri & Ramadhani, 2016). In order to improve the quality of cement, building construction continues to be improved including the quality of materials used (Waani & Elisabeth, 2017). According to experts working on observations on global warming, 7% of the production of CO2 emissions in nature is derived from cement production. It is also known that about 1 ton of cement produces 1 ton of CO2 (Uzal, B., Turanli & dan Mehta, 2007), so this encourages experts in the field of building construction engineering to look for alternative materials to replace or substitute cement. In the manufacture of cement preceded in the manufacture of clinker that is the process of changing the physical and chemical raw materials into clinker, where the clinker has undergone a cooling process and then grinding (grinding process). Clinkers are "semi-finished" materials during cement production, produced by burning limestone and alumina-silicate-containing materials such as clay (Rahmawatie & Damayanti, 2017). In making cement, the readiness of the main raw materials such as limestone is very important, where limestone in the formation of cement requires a composition of 80%. So that if their needs are not met, the results will unmet demand and the cessation of the production process (Fitriadi & Utama, 2014; Ishlah, 2008; Kahn, 2002). Therefore an alternative material is needed to prevent the scarcity of raw materials, but it has a composition that is similar to limestone, so it does not affect the quality of cement produced. Pozzolan material such as basalt is a material from the coal industry that can be used as a substitute material in cement (Waani & Elisabeth, 2017). The amount of basalt stone material reserves in Lampung Province is 318,480,000 tons and has not been explored optimally. Based on the analysis of the chemical composition of scoria basal stone material from Labuhan Maringgai, East Lampung, Indonesia, namely SiO2 + Al2O3 + Fe2O3 is 78.66%. Basuhan scoria Labuhan Maringgai East Lampung, Indonesia fulfills ASTM C618 (American Society for Testing and Materials C168) requiring that the chemical component is a SiO2 + Al2O3 + Fe2O3 minimum of 70% (Ningsih et al., 2012; Oktamuliani et al., 2015; Patty, 2013). So many reserves have only been used as a foundation for housing construction. By optimizing basalt minerals, the economic value will increase, for this reason it is necessary to conduct research on the characteristics of basalt minerals as an alternative raw material for cement clinkers (Amin, 2017). When basalt reacts with other chemicals it does not produce reactions that are harmful to the environment. Therefore basalt is suitable for applications, especially in the field of ceramics (Alisjahbana et al., 2018; Saraya, 2014). Basalt is chemically rich in magnesium oxide, calcium, sodium, potassium, silicon and iron (Benmohamed et al., 2016; Chirikure et al., 2010; Dhand et al., 2014). Basalt stone can be used as an alternative raw material for Portland cement (Andrade et al., 2010), especially as a substitute for clay raw materials in certain areas where clay resources have begun to be scarce. It is recommended that basalt stones can replace clay in 1: 1 proportions (Andrade et al., 2010; Ardiantono et al., 2018). According to research by El-Desoky et al., 2017,

clinker furnaces with temperatures around 1200-1450 °C show good combustion (El-Desoky et al., 2017). All samples that have been sintered at 1450 °C have a unique clinker structure. The dominant mineralogical phases such as alit, winding, calcium aluminate, ferrite and lime crystallized to produce a peak of 2 Theta (20). The levels of various types of reactions in clinkers according to El-Hafiz et al., 1971, the levels of various types of reactions in clinkers that are affected by temperature are as follows (El-Hafiz et al., 2015):

100-500 °C	The clinker is dried and the water content evaporates.
500-600 °C	Dehydroxylation from clay $2SiO2Al2O3.2H2O \rightarrow 2SiO2 + Al2O3 + 2H2O \uparrow$
700 °C	Silicate activation and water evaporation
700-900 °C	Decarbation of calcium carbonate with the main combination of alumina, ferric oxide
900-1200 °C	Belite formation from $2CaCO3 + SiO2 \rightarrow C2S + CO2 \uparrow$
>1250 °C	Liquid phase formation (aluminate and ferrite)
1300 °C	The liquid phase appears and the C2S reaction with CaO forms to form C3S
1450 °C	As the reaction is complete, alite and belite increase scattered in several small sizes
	of limestone

Based on the problems and solutions above, a study was carried out on the effect of temperature in the processing of cement clinkers by substituting (10%) of basalt against the mass of limestone in the process of making cement clinkers. Cement clinker was made with the composition of substitution limestone basalt, clay, silica stone, iron sand.

2. RESEARCH METHODOLOGY

Sample preparation (Pellet making), sample preparation was carried out in the following steps: Raw materials such as limestone, basalt, clay, silica sand and iron sand were prepared with a percentage of mass in 2 kg, namely basalt (8% = 160 g), limestone (72% = 1440 g), clay (9% = 180 g), silica as much (10% = 200 g), and iron sand as much (1% = 20 g). The composition of the raw material was prepared and then ground for 5-6 hours in a ball mill until it becomes a powder mixture. The powder was filtered using 270 mesh sieve, clinker pellet formation using a pelletizing machine with water added to the powder mixture that has been ground with a ball mill and formed into small granules with a size of 0.8-1.4 cm, pellets were dried for 1- 2 days at room temperature, the pellet was heated for 5-6 hours at 100 °C (Suryanarayana, 1998).

The reduction process (heat treatment), the reduction process was carried out with the following stages: 12 dried pellets as many as 12 grains on a gravitational disc were inserted into the mufle furnace with room temperature as the initial temperature, the temperature was raised slowly on the mufle furnace until it reaches the specified temperature that was at a temperature of 1000oC, 1100oC, 1200oC, the process of raising the temperature was stopped when the furnace reached the temperature specified number, sintering carried out for 2 hours, the sample was left at temperature room until the temperature in the sample was equivalent to room temperature (Widyawati, 2012).

3. RESULTS AND DISCUSSION

The raw material used in making cement clinker was characterized by using the XRF method, the results of the XRF analysis on the raw material for making cement clinker are shown in Table 1.

Component	Basalt Stone	Lime Stone	Silica Stone	Iron-sand	Clay	Unit
SiO ₂	47,3	4,036	95,2	18,7	53,8	%
Al ₂ O ₃	18,9	1,653	3,1	6,3	27,4	%
Fe ₂ O ₃	12,9	0,552	0,4	58,0	15,5	%

Table 1. Results of XRF analysis of raw materials for cement clinker

Nexo Revista Científica / Vol. 33, No. 01, pp. 159-166 / Junio 2020

CaO	10,9	92,973	0,8	3,1	0,2	%
MgO	4,4	0,399	-	4,8	0,3	%
TiO ₂	1,3	0,105	0,1	6,7	1,3	%
K ₂ O	0,5	0,104	-	0,2	0,8	%
Na ₂ O	2,8	-	-	-	-	%
MnO	0,1	-	-	0,5	-	%
SO ₃	-	-	-	0,5	-	%
V ₂ O ₅	-	-	-	0,3	-	%
Cr ₂ O ₃	-	-	-	0,1	-	%
Eu ₂ O ₃	-	-	-	0,2	-	%

Based on the XRF analysis data in Table 1, it shows that the chemical content in limestone was dominated by CaO compounds as much as 92.9%, while the remaining compounds were SiO2, Al2O3, MgO, K2O, TiO2, and Fe2O3. For silica stones, the chemical content was dominated by SiO2 compounds of 95.2% and the rest were Al2O3, CaO, TiO2, and Fe2O3 compounds. For iron sand, the highest chemical content was found in Fe2O3 compound at 58.0%, while the rest were MgO, Al2O3, SiO2, SO3, K2O, CaO, TiO2, V2O5, Cr2O3, MnO, and Eu2O3. For the biggest clay compounds, SiO2 was 53.8% and Al2O3 was 27.4%, while the rest were MgO, Fe2O3, K2O, CaO and TiO2 compounds. As for the chemical content in basaltic rocks, the SiO2 compound was dominated by 47.3%, Al2O3 is 18.9%, and Fe2O3 is 12.9%. Based on ASTM C168 pozzolan requirements, the minimum SiO2 + Al2O3 + Fe2O3 compound content was \pm 70%. While basalt stone had all three compounds of 79.2%. Thus basalt had fulfilled the requirements as a raw material for pozzolan for making cement clinker.

Furthermore, an analysis of the cement clinker results from combustion, XRF analysis results of the chemical content of the cement clinker sample to the combustion temperature variation that was sintered for 2 hours with a substitution of 10% basalt stone to the mass of limestone is shown in Table 2.

- ***	ie 2. Duta analysis	•••••j~-~ •			1
Compound	Combustion Temperature Variations				
	1000°C	1100°C	1200°C	ASTM C150	Unit
CaO	60,93	55,64	55,75	65,5 - 66,2	%
SiO ₂	21,18	25,38	26,36	21 - 22	%
Fe_2O_3	6,84	7,11	7,45	4 - 4,5	%
Al_2O_3	8,22	7,57	7,08	5 - 5, 5	%
MgO	1,31	1,48	1,86	Max 1,5	%
SO_3	0,27	1,39	-	Max 1	%
TiO ₂	0,64	0,69	0,67	-	%
MnO	0,12	0,27	0,13	-	%
K ₂ O	0,28	0,26	0,39	-	%

Table 2. Data analysis of XRF analysis	vsis of raw materials for cement clinker
--	--

Based on the results of the XRF analysis in Table 5.2, the cement clinker sample powder with the treatment temperature closest to the ASTM C150 standard for CaO content was at 1000 °C, SiO2 was at 1000 °C, Fe2O3 was at 1000 °C, Al2O3 was at 1200 °C MgO was at 1000 °C and SO3 was at 1000 °C. So that it can be said that the cement clinker content with temperature variations closer to ASTM C150 was at a temperature of 1000 °C (ASTM C618, 2008; Bendersky, 2001).

Characterization of the crystal structure of cement clinker samples in powder form was carried out using PANRlytical XRD. The cement clinker sample was inserted into the holder then an XRD analysis was performed to see the compounds arranged in the cement clinker sample after the reduction process. The process of reducing the cement clinker was done by heating it in a furnace. In this test using three samples

of cement clinker namely cement clinker heated at temperatures of 1000 °C, 1100 °C, and 1200 °C. Each sample was heated for 2 hours. The results of the cement clinker characterization can be seen in Figure 1, 2 and 3.

XRD test results of cement clinker samples at a temperature of 1000 °C, for cement clinker samples carried out by heating at a temperature of 1000 °C with a holding time of 2 hours and XRD test results obtained as in Figure 1

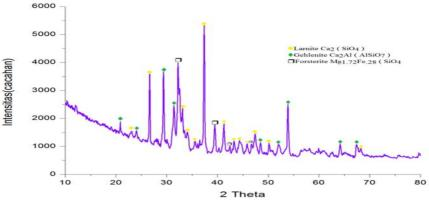


Figure 1. The compounds are arranged in a cement clinker sample at a temperature of 1000 ° C with a holding time of 2 hours.

The graph in Figure 1 shows the crystalline phase of the cement clinker sample at 1000 °C with a holding time of 2 hours. The formation of monoclinic crystalline structure with the highest peak of Ca at an angle of 37,37840 with the Larnite phase with chemical compound Ca2 (SiO4). In addition to the position 37.3784 ° other peaks were at position 2θ (23.10180, 26.64730, 28.20710, 32.55290, 33.11720, 34.1503, 41.26210, 42.44640, 43.27170, 44,3655 o, 45,818 o, 47,3915 o, 50,1739 o, 58,1511 o, and 68,2573 o). In addition to the Larnite phase the Gehlenite compound with the Ca2A1 (AlSiO7) chemical compound formed a tetragonal crystal structure. In the tetragonal crystal structure with the highest peak was formed with an angle position of 29.338730. Other peaks are also in the position of 20 (20.87180, 24.05190, 31.42760, 48.47070, 52.05440, 53.87320, 61.01350, 64, 14040 and 67.35560). Then orthorhombic crystal structure formed with the mineral Forsterite with the chemical compound Mg1.72Fe.28 (SiO4) with a peak of 20 at 32.21770, and the other peak was also at position 2θ (35.58260, 36.50260, 39.48850, 40.27820, 46.68430, 56.5810 and 62.62670.

Cement clinker sample at a temperature of 1100 °C, the cement clinker samples were heated at a temperature of 1100 °C with a holding time of 2 hours and XRD test results are obtained as in Figure 2.

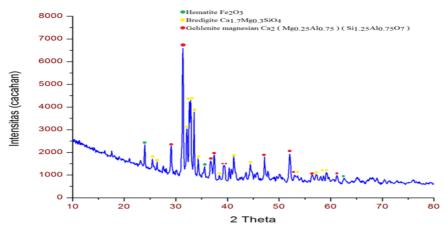


Figure 2. The compounds arranged in a cement clinker sample at 1100 ° C with a holding time of 2 hours

The graph in Figure 2 shows the highest crystalline phase that was a cement clinker sample with temperature of 1000 °C and with a holding time of 2 hours. The formation of a tetragonal crystalline structure with the highest peak belonging to Ca at position 270 31.37030 of magnesian gehlenite phase with chemical compounds that was Ca2 (Mg0.25Al0.75) (Si1.25Al0.75O7). In addition to the 31.37030 position, the other peaks were also in the position of 20 (23.18181, 29.08680, 36.6901 °, 37.4310, 39.25190, 39.49280, 45.80210, 47.19410, 50.11350, 52.07150, 53.27720, 56.333820, 61.17770, 65.10160, 67.9490, and 76.01030). In addition to the magnesian gehlenite phase, Bredigite compounds with the chemical compound Ca1.7Mg0.3 SiO4 were also formed, orthorhombic crystal structures. In this crystal structure the highest peak was formed with an angle position of 32.6240. Other peaks were also in position 20 (25.46840, 26.36030, 27.54390, 30.13880, 32.13860, 32.91190, 33.53330, 34, 33170, 38.43290, 40.3272 o, 40.75990, 41.22560, 43.61430, 44.41130, 45.23310, 47.84560, 49.52640, 54.26780, 57.14230, 58.63350 , 59.12180, 68.96470 and 70.46780). Then formed a rhombohedral crystal structure such as the mineral Hematite with a chemical compound Fe2O3 had a peak with a position of 20 at 23.98730, with another peak at position 20 (35.56880, 62.5890).

Sampel klinker semen pada suhu 1200°C, pada sampel klinker semen ini dilakukan pemanasan *furnace* pada suhu 1200°C dengan waktu tahan selama 2 jam dan diperoleh hasil pengujian XRD seperti pada Figure 3.

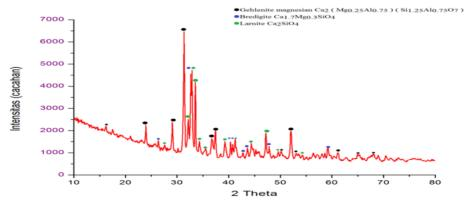


Figure 3. The compounds arranged in a cement clinker sample at 1200 ° C with a holding time of 2 hours

The graph in Figure 3 shows the highest crystalline phase in a cement clinker sample at 1200 °C with a holding time of 2 hours. The formation of a tetragonal crystalline structure with the highest peak of Ca at

Nexo Revista Científica / Vol. 33, No. 01, pp. 159-166 / Junio 2020

an angle of 31.36240 phase of the magnesian Gehlenite phase with chemical compounds was (Mg0.25Al0.75) (Si1.25Al0.75O7). In addition to the 31.336240 position, the other peaks were also in the 20 position (16.19890, 23.96960, 29.09250, 36.69280, 37.42740, 50.12950, 52.04120, 53.04520, 61.25880, 62.79660, 65,00090 and 68.08650). In addition to the magnesian Gehlenite phase formed Bredigite compounds also had a chemical compound Ca1.7 Mg0.3 SiO 4 formed orthorhombic crystal structure. In the orthorhombic crystal structure the highest peak was formed with an angle position of 32.63710. Other peaks were also in the position of 2 26 (26.37650, 33.54750, 40.34950, 40.76460, 42.75930, 43.63190, 45.26090, 47, 21650, 47.86480, 59.18330, 68.9610, 70.45980 and 72.80170). Then the Larnite Ca2SiO4 mineral formed with monoclinic crystal structure has a score of 33 with the highest peak of 32.91180. In addition, Larnite minerals had other peaks at position 20 (27.57450, 32.15550, 34.29290, 35.56090, 39.24660, 41.22650, 44.336570, 45.64960, 49.59340, 54.28160, 56.40780, 57.20680, and 58.62430).

4. CONCLUSION

Based on research that has been done, it can be concluded that the variation of combustion temperature can affect the crystal structure and chemical content of the cement clinker. The element content obtained from the XRF test was dominated by CaO, SiO₂, Fe₂O₃, and Al₂O₃. Based on ASTM C150 results from the three temperature variations used, the cement clinker sample is closer to the standard at 1000 °C. Based on the XRD test results, the three samples had tetragonal, monoclinic, rhombohedral, and orthorhombic crystal structures. The highest peaks were at 1100 °C and 1200 °C with tetragonal crystalline phase. As for the MO test results, there was a strong binding between iron sand, limestone, clay, and silica sand characterized by a smooth surface while basalt stones that look like black holes were not completely bound.

ACKNOWLEDGEMENT

The author would like to thank the Head of the Mineral Technology Research Institute - LIPI for granting the author's permission to conduct research and granting the researcher's permission to use research infrastructure.

REFERENCES

Amin, M. D. (2017). Pembuatan Semen Geopolimer Ramah LingkunganBerbahan Baku Mineral Basal Guna Menuju Lampung Sejahtera. BPTM-LIPI TanjungBintang. *Lampung Selatan*.

Andrade, F. R. D., Pecchio, M., Bendoraitis, D. P., Montanheiro4, T. J., and Kihara, Y. (2010). Basalt Mine-Tailings As Raw-Materials For Portland Clinker. *Ceramica*, 39-43.

Ardiantono, F. A., Nana Dyah S., and dan Lintang Karunia, P. (2018). Karakterisasi Komponen Aktif Pozzolan Untuk Pengembangan Portland Pozzolan Cement (PPC). *Jurnal Teknik Kimia*, 12(2), 52-56.

ASTM C618. (2008). Standard Specification For Coal Fly Ash And Raw Or Calcined Naturalpozzolan For Use In Concrete. American Society For Testing And Materials. West Conshohocken, PA (USA): ASTM International. Bendersky, L. (2001). *Handbook of Powder Metallurgy 2nd Edition*. New York: Chemical Publising Co.

Benmohamed, M., Rabah A., Amel Jmayai, Abdesslem Ben H. A., and Hafsia Ben R. (2016). Morphological Analysis of White Cement Clinker Minerals: Discussion on the Crystallization-Related Defects. *International Journal of Analytical Chemistry*, 1-10

Chirikure, S., Heimann, R. B., and Killick, D. (2010). The technology of tin smelting in the Rooiberg Valley, Limpopo Province, South Africa, ca. 1650–1850 CE. *Journal of Archaeological Science*, *37*(7), 1656-1669.

Dhand, V., Garima Mittal, Kyong Y. R., and David, H. (2014). A Short Review on Basalt Fiber Reinforced Polymer Composites. *Accepted Manuscript*, 1-63.

El-Desoky, N. I., Hashem, N. M., Elkomy, A., and Abo-Elezz, Z. R. (2017). Physiological response and semen quality of rabbit bucks supplemented with Moringa leaves ethanolic extract during summer season. *animal*, *11*(9), 1549-1557.

El-Hafiz, N. A. A., El-Moghny, M. W. A., El-Desoky, H. M., and Afifi, A. A. (2015). Characterization and technological behavior of basalt raw materials for Portland cement clinker production. *International Journal of Innovative Science, Engineering & Technology*, 2(7), 2348-796.

Fitriadi, R., and Utama, W. Y. (2014). *Optimisasi Tingkat Persediaan Bahan Baku Batu Kapur di PT Semen Indonesia Unit Tuban I*. Simposium Nasional Teknologi Terapan. ISSN: 2339-208X.

Ishlah, T. (2008). Peluang Pendirian Industri Skala Kecil di Kepuluan Maluku dan Wilayah Papua. Buletin Sumber Daya Geologi, 3(3).

Kahn, B. E. (2002). *Hand Out Scanning Electron Microscopy*. Jerman Institute. Germany. Laibao, L., Yunsheng, Z., Wenhua, Z., Zhiyong, L., and Lihua, Z. (2013). Investigating the influence of basalt as mineral admixture on hydration and microstructure formation mechanism of cement. *Construction and Building Materials*, 48, 434-440.

Marzuki, I. (2009). Analisis Penambahan Additive Batu Gamping Terhadap Kualitas Komposisi Kimia Semen Portland. Jurnal Chemica, 10(1), 64-70.

Ningsih, T., Chairunnisa, R., and Miskah, S. (2012). Pemanfaatan Bahan Additive Abu Sekam Padi Pada Cement Portland PT. Semen Baturaja (Persero). Jurnal Teknik Kimia Universitas Sriwijaya, 4(18), 59-67.

Oktamuliani, S., Samsidar, S., Nazri, M. Z., and Nehru, N. (2015). Identifikasi Mineral Pada Batuan Granit Di Geopark Merangin Provinsi Jambi Menggunakan X-Ray Diffraction (Xrd) Dan Scanning Electron Microscopy. *Journal Online Of Physics*, 1(1), 12-17.

Patty, D. J. (2013). Penentuan Unsur Dalam Rambut Berdasarkan Karakteristik Pola Flouresensi Sinar X (XRF). *Prosiding FMIPA Universitas Pattimura*, 219-25.

Putri, N. T., and Ramadhani, I. K. (2016). Penjadwalan Cement Mill Berbasis Minimasi Faktor Klinker Dalam Proses Pembilasan Dan Impor Klinker. *Jurnal Optimasi Sistem Industri*, *15*(1), ISSN : 2088-482.

Rahmawatie, B., and Damayanti, R. W. (2017). Pengendalian Kualitas Produk Klinker Pada PT. XYZ dengan Menggunakan Grafik T2 Hotteling. *Jurnal Prosiding Seminar dan Konferensi Nasional*. ISSN: 2579-6429

Alisjahbana, S. W., Riyanto, H., Hasyim, C., Setiawan, M. I., Harmanto, D., and Wajdi, M. B. N. (2018). Substitution local resources basalt stone scoria Lampung, Indonesia, as a third raw material aggregate to increase the quality of portland composite cement (PCC). *International Journal of Engineering & Technology*, 7(2), 484 – 490

Saraya, M. E. S. I. (2014). Study physico-chemical properties of blended cements containing fixed amount of silica fume, blast furnace slag, basalt and limestone, a comparative study. *Construction and Building Materials*, 72, 104-112.

Suryanarayana, C. N. M. G. (1998). X-Ray Diffraction. Plenum Press. New York.

Uzal, B., Turanli, L., and dan Mehta, P. K. (2007). High-Volume Natural Pozzolan Concrete for Structural Applications. *ACI Materials Journal*, 104(5), 535–538.

Waani, J. E., and Elisabeth, L. (2017). Subtitusi Material Pozolan Terhadap Semen pada Kinerja Campuran Semen. *Jurnal Teoritis dan Terapan Bidang Rekayasa Sipil, 24*(3), ISSN: 0853-2982.

Widyawati, N. (2012). Analisa Pengaruh Heating Rate Terhadap Tingkat Kristal Dan Ukuran Butir Lapisan BZT Yang Ditumbuhkan Dengan Metode Sol Gel. Universitas Sebelas Maret. Surakarta.

Nexo Revista Científica / Vol. 33, No. 01, pp. 159-166 / Junio 2020