BY SA

The Utilization of Wastewater from Catfish Pond to Culture Azolla microphylla

Sugeng Triyono^a, Aprian Mandala Putra^a, Mohammad Amin^a, Agus Haryanto^{a,*}

^a Agricultural Engineering Department, Faculty of Agriculture, University of Lampung, Bandar Lampung, 35145 Indonesia Corresponding author: ^{*}agus.haryanto@fp.unila.ac.id

Abstract— To maintain pond water quality, a large amount of wastewater is discharged. The wastewater degrades the environment and annoys nearby residents. This wastewater is the potential for growing *Azolla microphylla*, a valuable floating fern for different purposes. This research aims to observe the effect of water replacing period and mechanical aeration on the growth of *A. microphylla* and the wastewater quality. A 20-gram of *A. microphylla biomass* was inoculated in a plastic-layered wooden box (50×30×20cm) filled with catfish pond wastewater, and then designed treatments were applied for a 12-day experiment. A completely randomized design with two factorial arrangements was implemented. The first factor was the period of water replacement consisted of four levels: no replacement (E0), once in 2 days (E1), once in 4 days (E2), and once in 6 days (E3). The second factor was mechanical aeration consisted of three levels: no mechanical aeration (A0), 12-hour aeration (A1), and 24-hour aeration (A2). Parameters to be observed were Azolla biomass and water quality (temperature, pH, turbidity, and ammonium). The data set was analyzed using ANOVA followed by LSD multiple comparisons. Results revealed that interaction of the water replacing periods and the mechanical aeration significantly affected water quality (temperature, pH, turbidity, ammonium) but was not significant for the yield of *A. microphylla* biomass. The factor of water replacing period alone significantly affected the growth of *A. microphylla*. The E2 treatment was the most promising option, with a biomass yield of 804 g/m2 within 12-day cultivation.

Keywords-Azolla mycrophylla; growth rate; wastewater; doubling time; ammonium; biomass yield.

Manuscript received 27 Jul. 2020; revised 25 Feb. 2021; accepted 15 Mar. 2021. Date of publication 28 Feb. 2022. IJASEIT is licensed under a Creative Commons Attribution-Share Alike 4.0 International License.

I. INTRODUCTION

Catfish is an important product of freshwater aquaculture in some areas of Indonesia. The fish provides people a source of protein at a fairly low price. Catfish can be easily cultured even in a small pond with high-density fish [1], [2] that many catfish ponds are frequently developed in some locations close to residential areas. Unfortunately, its odorous pond water often annoys nearby residents. Catfish eat a lot, but only 25.5% of organic matter, 26.8% of nitrogen, and 30.1% of phosphorus are converted into biomass, while most of the feed is excreted as waste in pond water [3]. When pond water needs to be flushed and replaced with freshwater, the pond wastewater discharges certainly pollute the environment [4]. Indonesian aquaculture's environmental and socio-economic problems are foreseen more complicated in the future if no proper technology is applied [5]. Some aquatic plant systems such as water hyacinth, duckweed, and Azolla are reported to treat wastewaters effectively [6], [7], [8].

The utilization of *Azolla* for reclaiming catfish pond wastewater may offer a promising solution to the problem of catfish pond wastewater management. *Azolla* contains crude protein of 27.0% and ash of 17.37% based on dry weight [9]. Azolla has been cultured for some different purposes such as biofertilizer [10]–[12], fish meals [9], [13]–[15], feed for poultry [16]–[19], cattle feed [20], [21], feedstocks for bioenergy production [22]–[26], wastewater remediation [27]–[30], CO₂ sequestration [31], and CH₄ emission reduction in paddy field [32].

Pond wastewater contains nutrients, especially nitrogen and phosphorous derived from leftover feed, feces, and fish urine. At least two advantages can be gained if catfish pond wastewater is used for growing *Azolla*. First, *Azolla* functions as a phytoremediation that can improve pond water quality to better levels, hence preventing environmental pollution, reduced flushing water, and improving fish health if the reclaimed wastewater has to be recycled to the fishponds. Second, the biomass of *Azolla* can be utilized for animal or fish feeds, thus reducing the cost of feeds [33]. Integrated fish-*Azolla* or rice-*Azolla* farming systems are generally practiced in a single area. Azolla mat covers the surfaces where the fish or rice is grown. Research showed that the Azolla cover improves water quality parameters, lowering pH and ammonia volatilization in the rice field, increasing nitrogen recovery [12], [34]. Other research also reveals that Azolla decrease ammonia-N and phosphorus level [35]. Unfortunately, dissolved oxygen also dropped to an anoxic level (less than 2 mg/L) which could hamper the fish health [36]. The drop of dissolved oxygen (DO) is caused by photosynthetic micro-phytoplankton that cannot compete for light with Azolla, covering the pond surfaces and dying. Tilapia's weight gain decreased and could be associated with the low DO effect because of the adverse effect of the Azolla cover. It was found that optimum surface cover (based on the fish yield) by Azolla was 25% of the total pond surface [37]. Based on the Azolla biomass, however, this meant that 70% of Azolla biomass potential was lost.

If a fish-Azolla aquaculture system was constructed in separated ponds, both fish and Azolla biomass gains could probably be maximized. Azolla cultivation using catfish pond wastewater in separated pond systems has not been reported. In order to develop the potential of this system, parameters such as hydraulic loading rate have to be researched. Azolla may be stressed or even die if the loading rate is too high because catfish pond wastewater contains high concentrations, particularly ammonia. In contrast, Azolla will grow suboptimal if the nutrient is insufficient because of too low a loading rate. In order to determine the proper hydraulic loading rate, this research was conducted. This research investigates the effects of catfish pond wastewater replacing periods (mimicking continuous hydraulic loading rates) and mechanical aerations in a batch system on the growth of A. microphylls and catfish pond wastewater quality

improvement. The effect of mechanical aeration is also evaluated in that dissolved oxygen underneath of Azolla mat has been known very low [38].

II. MATERIAL AND METHOD

A. Preparation

Thirty-six plastic-lined wooden boxes, each sizing $50 \times 30 \text{cm}^{2}$, and 20cm depth, were prepared and placed in a plastic house, as presented in Figure 1. Catfish pond wastewater was taken from a nearby catfish growing pond whose fingerling size of fish (about 2-month-old) was used as it was. Every box was filled with 15 L (depth of around 10cm) of catfish pond wastewater. Twenty-gram (equivalent to the density of 133.33 g/m²) *A. microphylla* from an available source was cultured in each box with corresponding treatment. Azolla biomass was maintained until the harvesting time at day 12.

B. Treatment and Experimental Design

The experiment was conducted using a Completely Randomized Design with two factorial arrangements (CRD two-factor). Each box mentioned above was used as the experimental unit. All treatments combined two factors: water replacing periods (E) and mechanical aeration duration (A). The first factor consisted of 4 levels, namely: no water replacement in 12 days (E0), which is equivalent to one replacement in 12 days, once replacement in 2 days (E1), once in 4 days (E2), and once in 6 days (E3). Water replacing was carried out by draining the water in the boxes and replaced with fresh wastewater at the complementary treatment of the period. The second factor consisted of 3 levels, namely no aeration (A0), 12-hour aeration (A1), and




Fig. 1 Experiment lay out of Azolla cultivation with 20 grams seed for each box

24-hour aeration (A2). Mechanical aeration was carried out using small air diffusers. Each treatment combination was conducted in triplicates, totaling thirty-six experimental units. Figure 2 shows a flow chart for the whole experiment.

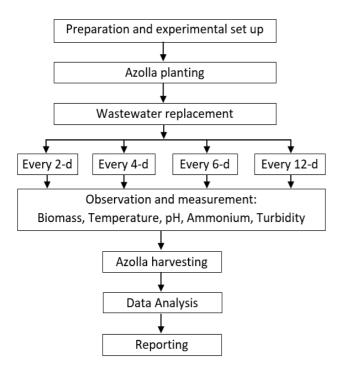


Fig. 2 Flow chart for the whole experiment

C. Measurement and Data Analysis

Measurement was conducted in water quality and Azolla growth. Parameters corresponding to water quality including water temperature, pH, turbidity, and ammonium. The first three parameters were measured daily at 7.00 a.m. using a thermometer, pH meter, and turbidity meter. Ammonium content in the water was analyzed using Nessler reagent and followed by spectroscopy. The analysis was performed on fresh wastewater at initial filling and every replacement time on used wastewater just before water replacement.

Parameter correlating to *A. microphylla* involved the biomass yield, biomass growth rate, and biomass doubling time (gravimetric method). Observation was started from the beginning when *A. microphylla* was inoculated and terminated after 12-day of cultivation. Azolla biomass was observed every three days by taking the biomass from the box, draining, and weighing it. The development index of Azolla was measured by biomass weight, *RGR* (relative growth rate), and *DT* (doubling time) calculated as the following [39].

$$RGR = \ln \left(W_t / W_0 \right) / t \tag{1}$$

$$DT = \ln(2)/RGR \tag{2}$$

where W_0 and W_t are, respectively, the fresh weight of Azolla at zero time (weight of inoculum) and at elapsed time *t* (in days). The unit of *RGR* is expressed in g.g⁻¹.d⁻¹. The collected data set was analyzed using Analysis of Variance (ANOVA), followed by using Least Significant Difference (LSD) multiple comparisons.

III. RESULTS AND DISCUSSION

A. Water Temperature

The average daily water temperature ranged from 26.0 to 30.0°C with an average of 28.18°C. The water temperature was a little low because the data set was collected in the morning. Before and just after noon, the water temperature increased to about 33°C, which is normal for tropical locations. Though the interaction between the water replacing period and mechanical aeration significantly influenced daily average temperature, the differences were too small. Within this range of temperature, the growth of *A. microphylla* should not be adversely affected by the existing water temperature because it is tolerant to high temperatures (40 °C) [40].

Effect of interaction between water replacing period and mechanical aeration duration on the water temperature at day 12th was significant at 5% level (Figure 3). Figure 3 suggests that, in general, more aeration duration has resulted in the decreasing water temperature. With 24-hour aeration, the water temperature could be maintained stable even for boxes without water replacement treatment. This phenomenon is unsurprising because the air bubble diffused into the water took the heat out of the water. Figure 3 suggested that for more frequent water replacement or shorter water replacement periods (2 and 4 days), aeration may not be needed because water temperatures were not significantly different. However, for less frequent water replacement (12 days), 24-hour aeration was needed because water temperature increased.

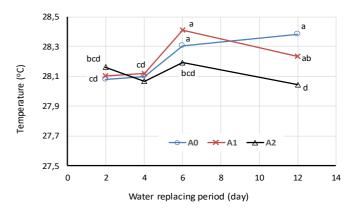


Fig. 3 Effect of water replacing period and aeration duration on water temperature at day 12th. (Values followed by common letters indicate no difference at 5%).

B. Water pH

Water acidity or pH was monitored daily at the same time as the water temperature measurement. Initially, wastewater from the catfish pond has an almost neutral pH, namely 7.5. All the experimental units showed the water pH increased so that it becomes slightly basic (ranging from 7.71 to 8.60), but it should not be harmful to Azolla yet, because Azolla can survive within a wide pH range of 3.5-10 [35]. The daily pH values were fairly stable, though little fluctuations were still visible.

The interaction between the water replacing period and mechanical aeration duration on the average pH value was significant at 5% level. Figure 4 indicated that extending the water replacing period increased water pH, and the same situation happened for aeration duration. However, when water was replaced more frequently (once in 2-day), the effect of aeration duration on the increase of pH was not as much as on longer water replacing period (12-day or no replacement during 12-day cultivation).

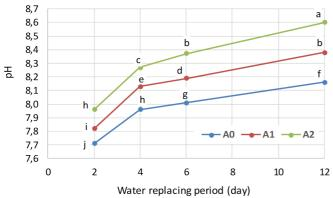


Fig. 4 Effect of water replacing period and aeration duration on the average pH. (Values followed by same letters are not statistically different at 5%).

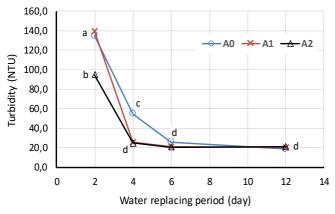


Fig. 5 Effect of water replacing period and aeration duration on pond wastewater turbidity. (Values followed by common letters mean no difference at 5% level)

C. Water Turbidity

Soluble organic solids cause turbidity in pond wastewater. The turbidity of fresh pond wastewater was 178 NTU on average. The value decreased to 95-140 NTU when the water was replaced once in 2 days (E1), and to around 25-55 NTU for replacing 4 days (E2), and further decreased to around 20 NTU with longer replacing periods. At every end of the designed water replacement period, the water was replaced with fresh pond wastewater, and turbidity turned back to the initial level. Final turbidity at every time before wastewater replacement was presented in Figure 5. The interaction between the water replacing period and mechanical aeration duration on wastewater turbidity was significant at 1% level. Figure 5 also suggested extending the water replacement period from 2 to 4 days dropped water turbidity and level off (21 NTU) at a longer period (6 and 12-day water replacement period). Even with no aeration, turbidity dropped from 140 NTU (2-day replacing period) to 55 NTU (4-day replacing period). For the 2-day water replacement period, 12-hour aeration was not needed because turbidity was not significantly different from that with no aeration. Likewise, 24-hour aeration was not needed for a 4-day water replacement period because turbidity was not significantly

different from that with 12-hour aeration. Overall, six and 12day water replacement periods may be unnecessary because turbidity already leveled off at about 21 NTU either with or without additional mechanical aeration. However, for aquaculture purposes, acceptable turbidity was less than 25 NTU, meaning that the treatments of 4-day water replacing the period with aeration or less frequent water replacement will be better methods if the Azolla culture system was incorporated with aquaculture [41].

D. Ammonium Content

Fresh pond wastewater initially had high ammonium content (about 178-180 mg/L on the average) and then dropped to certain levels within 2, 4, 6, 12-day periods of time. Based on statistical analyses, the interaction between mechanical aeration duration and water replacing period on pond wastewater ammonium content was significant at 5% level. Water replacement period alone significantly affected ammonium content at 1% level, while aeration duration did not.

Extending wastewater replacing periods from 2 to 4 days was not effective. However, extending the water-replacing period from 4 to 6 or 12 days was very effective, in that ammonium dropped from 16.25 mg/L to 4.94 mg/L on average (Figure 6). The insignificant effect of aeration on ammonium concentration could be attributed to the shallow water depth used in this experiment (only about 10 cm). The shallow water depth was favorable for ammonia volatilization. The important thing is determining optimal ammonium concentration, which is enough for *A. microphylla* growth, yet not odorous.

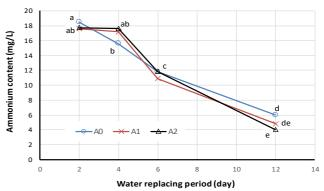


Fig. 6 Effect of water replacing period and aeration duration on ammonium level at day 12th. (Values followed by common letters mean no difference at 5% level)

E. Azolla Biomass

Figure 7 shows the condition of Azolla biomass on the 12th day just before harvesting. From the figure, it is clear that boxes with water replacement once in 2- or 4-day produce Azolla biomass with a higher density as compared to those with longer water replacement periods (6- and 12-day). At the harvest time, treatment of the water replacing period significantly affected the *A. microphylla* biomass yield at a level of 5%, while mechanical aeration did not.

Table 1 presents fresh biomass weight (*FW*) along with relative growth rate (RGR) and doubling time (DT) of *A. microphylla* for 12 days culture observed every 3-day.




Fig. 7 Azolla population from different treatments at day 12.

 TABLE I

 EFFECT OF WATER REPLACING PERIOD ON BIOMASS FRESH WEIGHT (FW), RELATIVE GROWTH RATE (RGR), AND DOUBLING TIME (DT) OF AZOLLA

Parameters	Treatments of Water Replacing Periods	Day of Measurements			
		3	6	9	12
FW (g)	E1	171.2 ^(a)	341.4 ^(a)	484.4 ^(b)	782.7 ^(b)
	E2	178.5 ^(a)	319.3 ^(b)	496.3 ^(a)	$804.5^{(a)}$
	E3	175.6 ^(a)	319.3 ^(b)	229.4 ^(c)	292.6 ^(c)
	E12=E0	174.1 ^(a)	308.9 ^(b)	232.6 ^(c)	188.9 ^(d)
$RGR(g,g^{-1}.d^{-1})$	E1	0.083 ^(a)	0.157 ^(a)	0.143 ^(b)	0.148 ^(b)
	E2	$0.097^{(a)}$	0.149 ^(b)	0.146 ^(a)	0.150 ^(a)
	E3	0.092 ^(a)	0.148 ^(b)	0.060 ^(c)	$0.065^{(c)}$
	E12=E0	0.089 ^(a)	0.143 ^(b)	0.062 ^(c)	$0.029^{(d)}$
DT (d)	E1	8.48 ^(a)	4.43 ^(b)	4.84 ^(b)	4.70 ^(c)
	E2	7.22 ^(a)	4.66 ^(a)	4.75 ^(c)	4.63 ^(d)
	E3	7.59 ^(a)	4.70 ^(a)	11.56 ^(a)	10.60 ^(b)
	E12=E0	7.95 ^(a)	4.84 ^(a)	11.34 ^(a)	24.82 ^(a)

Note: values followed by common letters at the same column indicates no difference at 1% level (P<0.01)

TABLE II
Comparison of relative growth rate $\left(RGR\right)$ and doubling time $\left(DT\right)$ of azolla

RGR (g.g ⁻¹ .d ⁻¹)	<i>DT</i> (d)	Culture condition	References
0.148	4.70	Catfish wastewater pond, water was replaced once in two days. Cultivation in plastic house for 12 days.	This work
0.150	4.63	Catfish wastewater pond, water was replaced once in four days. The max RGR is observed at day 6^{th} . The DT is calculated during 12-day cultivation in plastic house.	This work
0.130	5.4	Cultured in polyhouse for 14 days at 30±2°C	[39]
0.162-0.214	3.24-4.28	Nitrogen fertilizer application of ammonium sulphate and Urea each corresponds to 40 kg N/ha. RGR is highest without fertilizer and lowest with Urea. DT was calculated by Eq. (2).	[42]
0.231-0.252	2.75-3.00	Four isolates of <i>A. microphylla</i> were dual cultured with rice at 10 days after rice transplanting with a rate of 500 kg/ha. The RGR was estimated from chart at day 20, and DT was calculated by Eq. (2).	[43]
0.129-0.153	4.52-6.58	Inoculation rate 50 to 200 g/m ² . RGR is highest at 50 g/m ² inoculation rate with DT 4.52. DT is not statistically different at that inoculation rate range.	[44]
0.042	16.43	Azolla pinnata cultivated with different types of water in zippered PE plastic bag for four weeks. The values are calculated from data observed at week two for Azolla cultivated in distilled water.	[45]
0.173	4.00	Ten grams <i>A. pinnata</i> were cultivated in a greenhouse using plastic pots filled with 1 kg soil and 3 liters tap water for 25 days. The values are calculated from data observed at day 15.	[46]

Treatments of 2- and 4-day water replacing periods (E1 and E2) showed an excellent effect on the growth of A. microphylla with a consistent growing till the harvest time at the 12th day. From 20 g (133.33 g/m²) biomass initially put on the culture, A. microphylla was growing up to 117.45 g $(782.96 \text{ g/m}^2 \text{ or } 7.83 \text{ t/ha})$ when the water was replaced once in 2 days, and to 120.67 g (804.45 g/m² or 8.04 t/ha) when the water was replaced once in 4 days. This yield is comparable to A. pinnata and A. carolinina biomass, about 9.7 t/ha, which is planted as dual crop along with rice paddy and fertilizer application of 20 kg/ha [47]. Azolla nourished nutrients, primarily nitrogen from the water, in the forms of ammonium and nitrate. When nitrogen concentration was sufficient, A. grow microphylla could normally. Ammonium concentrations were around 16.51 mg/L and 16.25 mg/L for the water replacement of 2- and 4-day. When the water was replaced at any longer periods, such as 6-day, the nitrogen concentration depleted, and the growth of *A. microphylla* was hampered, or even some parts of biomass decreased because of death. With longer water replacement (6- and 12-day), *Azolla*'s life was started to be suppressed after the 6th day and did not develop anymore (Figure 7).

Table 1 shows the relative growth rate (*RGR*) of Azolla biomass at 3-daily observation intervals. In the first 3-day interval, it was seen that the difference in growth rate due to the influence of the water replacement period was not significant at a value of around 0.083-0.097 g.g⁻¹.d⁻¹. The condition of the water medium is still the same except for the box with a water replacement period of once in 2 days. In addition, Azolla seeds may still be in the adjustment period so that the E1 box where water has been replaced the day before still has not had a significant effect. On the observation of day

6th, the growth increased to around 0.191-0.199 g.g⁻¹.d⁻¹ and did not differ for the 4, 6 and 12-day water replacement periods. The difference occurred at the water replacement of 4-day with RGR 0.230 g.g⁻¹.d⁻¹. At the observation of the 9th day, the effect of the water replacement period began to look very prominent where the box with longer water replacement periods (6- and 12-day) experienced negative growth, while the box with the water replacement period 2- and 4-day showed a good growth rate until the day to 12 (the last day of Azolla cultivation). Nordiah et al. [45] also report a similar Azolla growth pattern with a high rate in the first week (9.37 \pm 1.95%), and then decrease. Our result on the Azolla growth rate is comparable to that reported in the references. For example, Kösesakal and Yıldız [48] reveal that A. pinnata has a growth rate of 0.148 g.g⁻¹.d⁻¹ and 0.120 g.g⁻¹.d⁻¹ for A. caroliniana. In addition, [42] reports a higher growth rate of 0.162 to 0.214 g.g⁻¹.d⁻¹ with the highest value for Azolla cultivated without fertilizer addition. Table 2 compared our result on the RGR and DT of Azolla with the values found in published works.

IV. CONCLUSION

Based on the above discussions, one important conclusion is that A. microphylla can be cultured using catfish pond wastewater. Interaction of the water replacing periods and the mechanical aeration significantly affects water quality (temperature, pH, turbidity, ammonium), but is not significant for the yield of A. microphylla biomass. The factor of water replacing period alone significantly affected the growth of A. microphylla. The optimum growth of A. microphylla was found when the wastewater was replaced once in 4 days (E2 treatment) with relative growth rate of 0.150 g.g⁻¹.d⁻¹, biomass yield of 804 g/m², and doubling time 4.63 day within a 12-day of cultivation. This option would maintain fishpond water with fairly good quality (pH 8.12, turbidity 35 NTU, and ammonium 16.25 mg/L). Mechanical aeration significantly affected some water quality parameters (temperature, turbidity and pH), but did not significantly affect the A. microphylla growth.

References

- F. Basuki, T. Yuniarti, D. Harwanto, and T. Susilowati, "Analysis of growth performance and benefits of a high density catfish *Clarias* gariepinus Burchell culture in biofloc system," *IOP Conf. Ser. Earth Environ. Sci.*, vol. 137, p. 012026, Apr. 2018, doi: 10.1088/1755-1315/137/1/012026.
- [2] P. H. T. Soedibya, E. Listiowati, T. B. Pramono, N. A. Prayogo, and R. T. Harisam, "Growth performance of Catfish (*Clarias gariepenus*) cultured of high density with biofloc system," *E3S Web Conf.*, vol. 47, p. 02002, 2018, doi: 10.1051/e3sconf/20184702002.
- [3] C. E. Boyd, "Chemical budgets for channel catfish ponds," *Trans. Am. Fish. Soc.*, vol. 114, no. 2, pp. 291–298, Mar. 1985, doi: 10.1577/1548-8659(1985)114<291:CBFCCP>2.0.CO;2.
- [4] T. P. Cathcart, C. L. Wax, J. W. Pote, and S. Triyono, "A climatological basis for conserving groundwater and reducing overflow in aquaculture ponds in the Southeast United States," *Aquac. Eng.*, vol. 36, no. 3, pp. 225–232, 2007, doi: 10.1016/j.aquaeng.2006.11.003.
- [5] P. J. G. Henriksson *et al.*, "Indonesian aquaculture futures Evaluating environmental and socioeconomic potentials and limitations," *J. Clean. Prod.*, vol. 162, pp. 1482–1490, Sep. 2017, doi: 10.1016/j.jclepro.2017.06.133.
- [6] A. Haryanto, S. Triyono, and P. M. Siska, "Use of water hyacinth (*Eichhornia crassipes*) to treat biogas effluent of a tapioca industry

wastewater treatment system," Agric. Eng. Int. CIGR J., vol. 22, no. 4, pp. 9–19, 2020.

- E. Amare, F. Kebede, and W. Mulat, "Wastewater treatment by *Lemna minor* and *Azolla filiculoides* in tropical semi-arid regions of Ethiopia," *Ecol. Eng.*, vol. 120, pp. 464–473, Sep. 2018, doi: 10.1016/j.ecoleng.2018.07.005.
- [8] E. Bianchi et al., "Improving the efficiency of wastewater treatment plants: Bio-removal of heavy-metals and pharmaceuticals by Azolla filiculoides and Lemna minuta," Sci. Total Environ., vol. 746, p. 141219, Dec. 2020, doi: 10.1016/j.scitotenv.2020.141219.
- [9] M. Das, F. I. Rahim, and M. A. Hossain, "Evaluation of fresh Azolla pinnata as a low-cost supplemental feed for Thai Silver Barb Barbonymus gonionotus," Fishes, vol. 3, no. 1, Art. no. 1, Mar. 2018, doi: 10.3390/fishes3010015.
- [10] T. Mahanty *et al.*, "Biofertilizers: a potential approach for sustainable agriculture development," *Environ. Sci. Pollut. Res.*, vol. 24, no. 4, pp. 3315–3335, Feb. 2017, doi: 10.1007/s11356-016-8104-0.
- [11] D. Widiastuti and J. G. Davis, "Optimization of the nutrient growing solution and inoculation rate for *Azolla mexicana* production and use as fertilizer," *J. Plant Nutr.*, vol. 0, no. 0, pp. 1–16, Nov. 2020, doi: 10.1080/01904167.2020.1849287.
- [12] Y. Yao *et al.*, "Azolla biofertilizer for improving low nitrogen use efficiency in an intensive rice cropping system," *Field Crops Res.*, vol. 216, pp. 158–164, Feb. 2018, doi: 10.1016/j.fcr.2017.11.020.
- [13] S. S. Mosha, "A review on significance of *Azolla* meal as a protein plant source in Finfish culture," *J. Aquac. Res. Dev.*, vol. 09, no. 07, 2018, doi: 10.4172/2155-9546.1000544.
- [14] I. Oktavianawati *et al.*, "Effects of feeding diets containing *Azolla pinnata* and probiotic on the growth and nutritional content of Patin fish (*Pangasius djambal*)," *Agric. Agric. Sci. Procedia*, vol. 9, pp. 403–410, 2016, doi: 10.1016/j.aaspro.2016.02.156.
- [15] F. I. Magouz, M. A. O. Dawood, M. F. I. Salem, and A. A. I. Mohamed, "The effects of fish feed supplemented with *Azolla* meal on the growth performance, digestive enzyme activity, and health condition of genetically-improved farmed Tilapia (*Oreochromis niloticus*)," *Ann. Anim. Sci.*, vol. 20, no. 3, pp. 1029–1045, Jul. 2020, doi: 10.2478/aoas-2020-0016.
- [16] W. A. Abd El-Ghany, "A review on the use of *Azolla* species in poultry production," *J. Worlds Poult. Res.*, vol. 10, no. 2, pp. 378–384, Jun. 2020, doi: 10.36380/jwpr.2020.44.
- [17] M. Shukla, A. Bhattacharyya, P. K. Shukla, D. Roy, B. Yadav, and R. Sirohi, "Effect of *Azolla* feeding on the growth, feed conversion ratio, blood biochemical attributes and immune competence traits of growing turkeys," *Vet. World*, vol. 11, no. 4, pp. 459–463, Apr. 2018, doi: 10.14202/vetworld.2018.459-463.
- [18] A. M. Abdelatty *et al.*, "Influence of level of inclusion of *Azolla* leaf meal on growth performance, meat quality and skeletal muscle p7086 kinase α abundance in broiler chickens," *Animal*, vol. 14, no. 11, pp. 2423–2432, Jan. 2020, doi: 10.1017/S1751731120001421.
- [19] A. Setiadi, S. I. Santoso, S., L. D. Mahfudz, and A. B. Susanto, "An economic analysis of Kampung chicken production using the small water plant *Azolla microphylla* in their feed," *Pak. J. Nutr.*, vol. 15, no. 3, pp. 264–267, Feb. 2016, doi: 10.3923/pjn.2016.264.267.
- [20] B. K. Korir, M. M. M. Wanyoike, J. K. N. Kuria, D. M. Mwangi, and E. K. Muge, "Cassava leaves and azolla as crude protein supplement feed to east African short horned Zebu Heifers," *Afr. J. Agric. Res.*, vol. 16, no. 10, pp. 1458–1463, Oct. 2020, doi: 10.5897/AJAR2020.15061.
- [21] P. Brouwer *et al.*, "Growing *Azolla* to produce sustainable protein feed: the effect of differing species and CO₂ concentrations on biomass productivity and chemical composition," *J. Sci. Food Agric.*, vol. 98, no. 12, pp. 4759–4768, Sep. 2018, doi: 10.1002/jsfa.9016.
- [22] V. Kumar, P. Kumar, P. Kumar, and J. Singh, "Anaerobic digestion of *Azolla pinnata* biomass grown in integrated industrial effluent for enhanced biogas production and COD reduction: Optimization and kinetics studies," *Environ. Technol. Innov.*, vol. 17, p. 100627, Feb. 2020, doi: 10.1016/j.eti.2020.100627.
- [23] K. Karthikeya, M. K. Sarma, N. Ramkumar, and S. Subudhi, "Exploring optimal strategies for aquatic macrophyte pre-treatment: Sustainable feedstock for biohydrogen production," *Biomass Bioenergy*, vol. 140, p. 105678, Sep. 2020, doi: 10.1016/j.biombioe.2020.105678.
- [24] S. M. Pirbazari, O. Norouzi, K. Kohansal, and A. Tavasoli, "Experimental studies on high-quality bio-oil production via pyrolysis of *Azolla* by the use of a three metallic/modified pyrochar catalyst," *Bioresour. Technol.*, vol. 291, p. 121802, Nov. 2019, doi: 10.1016/j.biortech.2019.121802.

- [25] A. F. Miranda, N. R. Kumar, G. Spangenberg, S. Subudhi, B. Lal, and A. Mouradov, "Aquatic plants, <i>Landoltia punctata</>, and Azolla filiculoides as bio-converters of wastewater to biofuel," *Plants*, vol. 9, no. 4, Art. no. 4, Apr. 2020, doi: 10.3390/plants9040437.
- [26] P. Brouwer, A. van der Werf, H. Schluepmann, G.-J. Reichart, and K. G. J. Nierop, "Lipid yield and composition of Azolla filiculoides and the Implications for biodiesel production," *BioEnergy Res.*, vol. 9, no. 1, pp. 369–377, Mar. 2016, doi: 10.1007/s12155-015-9665-3.
- [27] H. M. Mustafa and G. Hayder, "Recent studies on applications of aquatic weed plants in phytoremediation of wastewater: A review article," *Ain Shams Eng. J.*, Jun. 2020, doi: 10.1016/j.asej.2020.05.009.
- [28] M. P. Gomes, J. C. M. de Brito, M. M. L. Carvalho Carneiro, M. R. Ribeiro da Cunha, Q. S. Garcia, and C. C. Figueredo, "Responses of the nitrogen-fixing aquatic fern *Azolla* to water contaminated with ciprofloxacin: Impacts on biofertilization," *Environ. Pollut.*, vol. 232, pp. 293–299, Jan. 2018, doi: 10.1016/j.envpol.2017.09.054.
- [29] S. Ali *et al.*, "Application of foating aquatic plants in phytoremediation of heavy metals polluted water: A review," *Sustainability*, vol. 12, no. 5, p. 1927, Mar. 2020, doi: 10.3390/su12051927.
- [30] A. Golzary, O. Tavakoli, Y. Rezaei, and A. Karbassi, "Wastewater treatment by *Azolla Filiculoides*: A study on color, odor, COD, nitrate, and phosphate removal," *Pollution*, vol. 4, no. 1, Jan. 2018, doi: 10.22059/poll.2017.236692.290.
- [31] M. Kaur, M. Kumar, S. Sachdeva, and S. K. Puri, "Aquatic weeds as the next generation feedstock for sustainable bioenergy production," *Bioresour. Technol.*, vol. 251, pp. 390–402, Mar. 2018, doi: 10.1016/j.biortech.2017.11.082.
- [32] J. Liu, H. Xu, Y. Jiang, K. Zhang, Y. Hu, and Z. Zeng, "Methane Emissions and Microbial Communities as Influenced by Dual Cropping of Azolla along with Early Rice," *Sci. Rep.*, vol. 7, no. 1, p. 40635, Feb. 2017, doi: 10.1038/srep40635.
- [33] W. Raja, W. Rathaur, S. A. John, and P. P. Ramteke, "Azolla: An aquatic pteridophyte with great potential," *Int. J. Res. Biol. Sci.*, vol. 2, no. 2, pp. 68–72, 2012.
- [34] E. Safriyani, M. Hasmeda, M. Munandar, F. Sulaiman, H. Holidi, and K. Kartika, "The role of *Azolla* on improving nitrogen efficiency in rice cultivation," *Iran. J. Plant Physiol.*, vol. 10, no. 2, pp. 3095–3102, Jan. 2020, doi: 10.22034/ijpp.2020.672569.
- [35] L. Acero, "Phytoremediation of phosphorous and ammonia with Eichhornia crassipes and Azolla pinnata in waste waters from Estero de San Miguel Mendiola Manila Philippines," E3S Web Conf., vol. 93, p. 02004, 2019, doi: 10.1051/e3scont/20199302004.
- [36] K. Kunlasak, C. Chitmanat, N. Whangchai, J. Promya, and L. Lebel, "Relationships of dissolved oxygen with chlorophyll-a and phytoplankton composition in Tilapia ponds," *Int. J. Geosci.*, vol. 04, no. 05, pp. 46–53, 2013, doi: 10.4236/ijg.2013.45B008.

- [37] M. Abdel-Tawwab, "Effect of free-floating macrophyte, Azolla pinnata on water physico-chemistry, primary productivity, and the production of Nile Tilapia, Oreochromis niloticus (L.), and common carp, Cyprinus carpio L., in fertilized earthen ponds," J. Appl. Aquac., vol. 18, no. 1, pp. 21–41, Mar. 2006, doi: 10.1300/J028v18n01 02.
- [38] Y. Abou, M. P. Aina, B. Dimon, E. D. Fiogbé, and J.-C. Micha, "Effect of covering water surface with azolla (*Azolla filiculoides* Lam.) on water quality, growth and production of nile tilapia fed practical azolla-diets in earthen ponds," *Int. J. Agron. Agric. Res. IJAAR*, vol. 2, no. 12, pp. 1–9, 2012.
- [39] A. Arora and P. K. Singh, "Comparison of biomass productivity and nitrogen fixing potential of *Azolla* SPP," *Biomass Bioenergy*, vol. 24, no. 3, pp. 175–178, Mar. 2003, doi: 10.1016/S0961-9534(02)00133-2.
- [40] M. A. Zazouli, Y. Mahdavi, E. Bazrafshan, and D. Balarak, "Phytodegradation potential of bisphenolA from aqueous solution by *Azolla filiculoides*," *J. Environ. Health Sci. Eng.*, vol. 12, no. 1, p. 66, Dec. 2014, doi: 10.1186/2052-336X-12-66.
- [41] D. S. Lloyd, "Turbidity in Freshwater Habitats of Alaska A Review of Published and Unpublished Literature Relevant to the Use of Turbidity as a Water Quality Standard," Alaska Department of Fish and Game, Juneau, Alaska, Jan. 1985.
- [42] R. P. Singh and P. K. Singh, "Effect of nitrogen fertilizers on nitrogen fixation and heterocyst frequency of Cyanobacterium *Anabaena azollae* in 7 species of *Azolla*," *Biochem. Physiol. Pflanz.*, vol. 185, no. 5–6, pp. 429–433, Jan. 1989, doi: 10.1016/S0015-3796(89)80068-X.
- [43] A. L. Singh and P. K. Singh, "Comparative study on Azolla and Blue-Green algae dual culture with rice," *Isr. J. Bot.*, vol. 36, no. 2, pp. 53– 61, 1987.
- [44] D. P. Widiastuti, "Azolla biofertilizer growth and utilization for vegetable production," Dissertation, Colorado State University, Fort Collins, Colorado, 2017.
- [45] B. Nordiah, Z. M. Harah, B. J. Sidik, and W. N. W. Hazma, "Azolla pinnata growth performance in different water sources," Pak. J. Biol. Sci., vol. 15, no. 13, pp. 621–628, Dec. 2012, doi: 10.3923/pjbs.2012.621.628.
- [46] R. M. El-Shahate, M. M. El-Araby, E. W. Eweda, and M. N. El-Berashi, "Evaluation of the effect of three different pesticides on *Azolla pinnata* growth and NPK uptake," *J. Am. Sci.*, vol. 7, no. 1, pp. 1020–1031, 2011.
- [47] A. B. Manna and P. K. Singh, "Growth and nitrogen fixation of *Azolla pinnata* and *Azolla caroliniana* as affected by urea fertilizer and their influence on rice yield," *Plant Soil*, vol. 122, no. 2, pp. 207–212, Mar. 1990, doi: 10.1007/BF02851977.
- [48] T. Kösesakal and M. Yıldız, "Growth performance and biochemical profile of *Azolla pinnata* and *Azolla caroliniana* grown under greenhouse conditions," *Arch. Biol. Sci.*, vol. 71, no. 3, pp. 475–482, 2019, doi: 10.2298/ABS190131030K.