

# ORDEM DE ESTABILIDADE CONFORMACIONAL DE MOLÉCULAS ORGÂNICAS ACÍCLICAS REVISITADO: UM PROJETO DE APRENDIZAGEM DE ESTEROQUÍMICA BASEADO EM COMPUTADOR



# CONFORMATIONAL STABILITY ORDER OF ACYCLIC ORGANIC MOLECULES REVISITED: A COMPUTER-BASED PROJECT IN LEARNING STEREOCHEMISTRY

TANIA, Lisa<sup>1</sup>; SAPUTRA, Andrian<sup>1\*</sup>; SYAMSURI, M. Mahfudz Fauzi. <sup>1</sup>; CANAVAL, Lorenz R.<sup>2</sup>

<sup>1</sup>University of Lampung, Faculty of Teacher Training and Education, Chemical Education Department, Bandar Lampung, zip code 35145, Lampung,Indonesia (phone: +62721-704624; fax: +55 84 2345 4030)

<sup>2</sup>Theoretical Chemistry Division, Institute of General, Inorganic and Theoretical Chemistry, University of Innsbruck, Innrain 80-82, A-6020 Innsbruck, Austria (phone:+43-512-507-57102; fax:+43-512-507-57199)

\* Corresponding author e-mail: andriansaputra@fkip.unila.ac.id

Received 28 April 2017; received in revised form 18 May 2017; accepted in 25 May 2017

#### **RESUMO**

Aprendizagem estereoquímica hoje, especialmente no tópico da estabilidade conformacional, parece generalizar anti, gauched, conformações eclipsadas como uma ordem de estabilidade geral de todas as moléculas orgânicas acíclicas. Isto pode ser devido a que muitos manuais de química orgânicos só ênfase moléculas não polares simples, como propano ou butano, como exemplos para explicar este tópico que omite detalhes de polares. Este estudo propõe uma técnica baseada em computador simples como um projeto de estudantes na aprendizagem estereoquímica. Aplicando isto rápido, fonte aberta, e o software fácil de usar é altamente recomendado para promover o conceito e exatamente predizer da estabilidade conformacional pelo experimento assistido por computador na sala de aula.

**Palavras-chave**: Projeto Baseado em Computador, Química Orgânica, Estereoquímica, Estabilidade Conformacional

# **ABSTRACT**

Learning stereochemistry today, especially on the topic of conformational stability, seems to generalize anti, gauche, eclipsed conformations as a general stability order for all acyclic organic molecules. This may be due to the fact that many organic chemistry textbooks only emphasis simple non-polar molecules, like propane or buthane, as examples to explain this topic omitting details for polar ones. This study proposes a simple computer-based technique as a project for students in learning stereochemistry. Applying this fast, open-source, and user-friendly software is highly recommended for promoting the concept and accurately predicting of conformational stability through computer-assisted experiment in the classroom.

Keywords: Computer-Based Project, Organic Chemistry, Stereochemistry, Conformational Stability

#### INTRODUCTION

Science of organic chemistry is based on the relationship of molecular structure and properties. Chemists realize that molecules are not flat, they move, collide, and react in three-dimensional (3D) space. Furthermore, 3D molecular structure is considered as an important factor to study chemical reactions. The scientific field focusing on the relationship between 3D molecular structure and chemical processes is called stereochemistry (Padalkar and Hegeraty, 2013; Cody *et al.*, 1990; Morisson and Boyd, 1990; Pribly and Bodner, 1987).

Generally, the topics studied in stereochemistry include chirality and conformational nomenclature, stability, racemization, stereoselectivity, etc. (Battle, 2010; Kurbanogluet al., 2006; Barta and Stille, 1994). On the topic of conformational stability, students will be taught that a molecule can adopt various Newmans' conformations. Moreover, they will be explained that those conformations have different energies and stability based on qualitative reasons, mainly steric effects (Hounshellet al., 1978). As an example: buthane adopt three different conformations i.e anti, gauche, eclipsed which the last is the most unstable conformation caused by steric reasons. However, learning this topic by qualitative explanation causes students to become passive, bored, and leads to a reduction of cognitive and psychomotoric activities (Wingfield and Black, 2005). Students should be guided to discover concepts through investigation of phenomena from a small experiment in the classroom. Parrill and Gervay (1997) stated that discovery-based tutorials are better statistically compared to conventional instruction in teaching stereochemistry.

Additionally, another issue that should be clarified is manyorganic chemistry textbooks generalizedanti, gauche, eclipsed as a common order of conformational stability for acyclic organic molecules (McMurry, 2008; Narain, 2008; Hartet al., 1999). This issue arises because often only non-polar molecules (such as ethane, propane, butane, cyclohexane) are used to explain this topic while notes regarding polar molecules are often missing. Is the stability order for non-polar molecules similar to that for polar ones? How to explain the energy profile for polar molecules? These questions are still mystery for most of students and chemistry teachers. Based on the description studying conformational above,

stability should be designed to become a student's project using computer experiment in the classroom (Stieff *et al.*, 2005; Starkey, 2001).

Some researchers have studied the use of computational chemistry packages in teaching stereochemistry and found that this strategy is effective to enhance spatial ability (Pribly and Bodner, 1987),cognitive models of visualization (Stieff *et al.*, 2005), student' visualization skills (Starkey, 2001). This research proposes a simple procedure to explore conformational stability of all acyclic organic molecules using an open-source and user-friendly computational chemistry package.

#### **MATERIALS AND METHODS**

This research utilizes open-source software, namely Avogadro v1.1.1 (Hanwell *et al.*, 2012), ORCA Quantum Chemistry Package v3.0.3 (Neese, 2012), and Molden (Schaftenaar & Noordik, 2000). All the calculation processes have been run on a personal computer with an Intel® Pentium® 4 CPU 3,00 GHz (2 cores), 2GB RAM, and operating system Windows-7 64 bit. Molecular modeling on this research was conducted by following this procedure:

- 1. Design a molecular structure, optimize its geometry and generate ORCA input file (\*.inp) using Avogadro. The input file contains information about the level of theory applied for the quantum calculations, basis set, convergence, commands for scanning the potential energy surface (PES), and the coordinates of the atoms. A detailed description of the input files is shown in Figure 1.
- Quantum geometry optimization is then performed using the ORCA quantum chemistry package. ORCA binaries were executed using Windows PowerShell or Command Prompt by simply typing "orca.exe \*.inp" on the active background.
- 3. The optimized structure generated resulting from the second step (\*.xyz file) is visualized using Avogadro, also preparing an input file for the PES scan. After executing the scan, a bunch of output files is produced including a trajectory file (\*.trj) which is used for the next step. A \*.trj file contains sets of molecular coordinates with its related energy which has been generated for 100 times of dihedral

atoms changes.

4. After the calculation is finished, a \*.trj file is visualized and interpreted using Molden by simply typing "gmolden.exe \*.trj" on the active Windows PowerShell background. The profile of the potential energy versus dihedral atoms changes at each point (See Supplementary Material) can be visualized by simply pressing the "Geom. Conv." button and clicking on the "Movie" button for a dynamic moving.

#### RESULTS AND DISCUSSION

Molecules studied in this research are eight disubtituted ethane (R1-CH2-CH2-R2) with the division of R1 and R2 in 3 groups i.e (a) alkyl groups, (b) polar groups with non-hydrogen polar interaction, and (c) groups intramolecular hydrogen bond. It was believed that most of chemistry students would spontantly argue anti, gauche, eclipsed as a correct conformational stability order for those molecules. However, exploring PES of molecules in this research found that the stability order highly depends on the interaction between subtituents as shown in table 1.

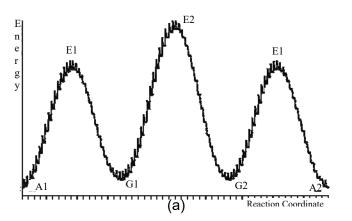
**Table 1**. Conformational stability order of molecules (R1-CH<sub>2</sub>-CH<sub>2</sub>-R2)

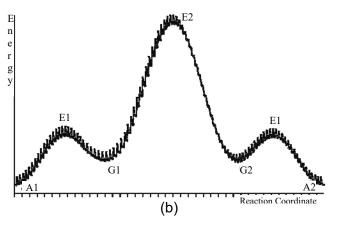
`	_	_	,	
Groups	R1	R2	Stability order	
Alkyl	CH <sub>3</sub>	CH <sub>3</sub>	$A \rightarrow G \rightarrow E1 \rightarrow E2$	
polar groups with no intramolecular hydrogen bond	F	F	$A \rightarrow G \rightarrow E1 \rightarrow E2$	
	F	CI	$A \rightarrow G \rightarrow E1 \rightarrow E2$	
	CI	Br	$A \rightarrow G \rightarrow E1 \rightarrow E2$	
polar groups with intramolecular hydrogen bond	ОН	ОН	$G \rightarrow A \rightarrow E2 \rightarrow E1$	
	OH	OM e	G → A →E2→ E1	
	ОН	F	$G \rightarrow A \rightarrow E1 \rightarrow E2$	
	ОН	CN	$G \rightarrow A \rightarrow E1 \rightarrow E2$	

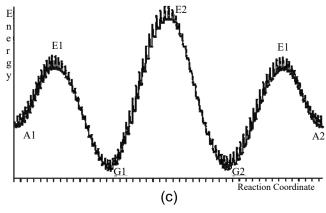
A = Anti, G = Gauche, E1 = Hydrogen-Subtituent Eclipsed, E2 = Subtituent-Subtituent Eclipsed

Table 1 shows that alkyl and polar groups with no intramolecular hydrogen bond have the same stability order i.e anti, gauche, and then

eclipsed conformations which commonly understood as steric reasons for the first and dipole-dipole repulsion for the other. However, the third group showed a different pattern with gauche as the minimum. Although a gauche conformation also has a steric problem, an attractive interaction in the form of hydrogen bonding is established lead to increasing molecular stability. The PES graph for one molecule of(a) alkyl group, (b) polar groups with no intramolecular hydrogen bond, (c) polar groups with intramolecular hydrogen bond, is depicted in Figure 2.







**Figure 2**. PES graph for (a) R1 = CH3; R2 = CH3, (b) R1 = F; R2 = F, (c) R1 = H0; R2 = F

## **CONCLUSIONS**

The findings show that the stability order of conformers strongly depends on the interaction occuring between subtituents. Subtituents' interactions with intramolecular hydrogen bonds leads to reduced molecular energy so that a gauche conformation is more stable than anti. This study finds: (1) alkyl groups, the anti conformation is always more stable than gauche for steric reasons; (2) polar groups with no intramolecular hydrogen bondsuch as F, Cl, Br, I, or Sr also anti conformer is more stable than gauche for dipole-dipole repulsion; (3) polar groups with intramolecular hydrogen bond such as the interaction of OH-OH, OH-F, OH-OMe, OH-CN showed the gauche conformer is the minimum. Hence, a simple computer technique provided in this paper is very recommended as a students' project in learning stereochemistry at Universities.

#### **ACKNOWLEDGMENTS:**

The authors declare many thanks to Mr. Fajar Arrasyid, a Graduate Students of Chemical Education, University of Lampung for his contribution in producing the high quality pictures in this manuscript.

### **REFERENCES:**

- 1. Barta, N. S.,& Stille, J. R. *J. Chem. Educ*, **1994**, *71*(1), 20.
- Battle, G. M., Allen, F. H., & Ferrence, G. M. J. Chem. Educ, 1994, 87(8), 809-812.
- Cody, J. A., Craig, P. A., Loudermilk, A. D., Yacci, P. M., Frisco, S. L., & Milillo, J. R. *J. Chem. Educ*, **2011**, *89*(1), 29-33.
- 4. Hanwell, M. D., Curtis, D. E., Lonie, D. C., Vandermeersch, T., Zurek, E., & Hutchison, G. R. *J. Cheminform*, **2012**, *4*(1), 17.
- Hart, H., Craine, L. E., & Hart. D.J. Organic Chemistry: A Short Course, 13th ed. Boston: Houghton Mifflin. 1999.

- 6. Hounshell, W. D., Dougherty, D. A., & Mislow, K.. *J. Am. Chem. Soc*, **1978**, *100*(10), 3149-3156.
- 7. Kurbanoglu, N. I., Taskesenligil, Y., & Sozbilir, M. Programmed instruction revisited: a study on teaching stereochemistry. *Chem. Educ. Res. Pract*, **2006**, *7*(1), 13-21.
- 8. Mc Murry, J. *Organic Chemistry*, 7th ed. Pacific Grove: Brooks/Cole Publishing.2008.
- Morisson, R. T., & Boyd, R. N. Organic Chemistry, 5th ed. New Delhi–110001: Prentice-Hall India Private Limited.1990.
- 10. Narain, R. P. *Mechanisms in Advanced Organic Chemistry*. New Delhi–110002: New Age International Publishers.**2008**.
- 11. Neese, F. The ORCA program system. Wires. Comput. Mol. Sci, 2012, 2(1), 73-78
- 12. Padalkar, S., & Hegarty, M. Proceedings of Episteme-5: Fifth International Conference to Review Research on Science, Technology, and Mathematics Education. India: CinnamonTeal Publishing.2013.
- 13. Parrill, A. L., & Gervay, J. Discovery-based stereochemistry tutorials available on the world wide web. *J. Chem. Educ*, **1997**, *74*(3), 329.
- 14. Pribyl, J. R., & Bodner, G. M.Spatial ability and its role in organic chemistry: A study of four organic courses. *J. Res. Sci. Teach*, **1987**, *24*(3), 229-240.
- Schaftenaar, G. & Noordik, J. H. Molden: a pre- and post-processing program for molecular and electronic structures, *J. Comput. Aided Mol. Des*, 2000, 14(2), 123-134.
- 16. Starkey, L. S. The use of stick figures to visualize fischer projections. *J. Chem. Educ*, **2001**, *78*(11), 1486.
- 17. Stieff, M., Bateman Jr, R.C., & Uttal, D. Teaching and learning with three-dimensional representations. In J. K. Gilbert, Visualization in Science Education(93-120). Netherlands: Springer Netherlands.2005.
- 18. Wingfield, S. S., & Black, G. S. Active versus passive course designs: The impact on studentoutcomes. *J. Educ. Bus*, **2005**, *81*(2), 119-123.

```
! HF-3c OPT TightSCF %geom scan D 4 0 1 5 = 180, -180, 100 end end
```

* xyz	0 1		
$\boldsymbol{C}$	-6.23307	1.53825	-0.01761
$\boldsymbol{C}$	<i>-4.67612</i>	1.53257	-0.01330
H	-6.58561	2.35848	-0.63726
H	-6.59247	1.71652	0.99238
$\boldsymbol{C}$	-6.80545	0.19216	-0.55028
C	-4.10374	2.87847	0.51984
H	-4.31672	1.35465	-1.02335
H	-4.32358	0.71212	0.60606
H	<i>-4.44052</i>	3.70285	-0.10336
H	-3.01656	2.86452	0.51858
H	-4.44692	3.05630	1.53572
H	-6.46168	0.01362	-1.56584
H	-7.89262	0.20638	-0.54972
H	-6.46927	-0.63192	0.07363
*			

Figure 1. Example ORCA input file for Buthane generated by Avogadro